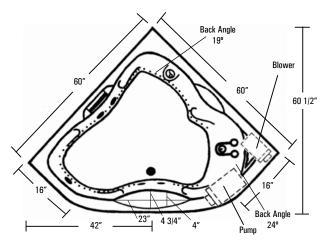

LUXEAIR 24

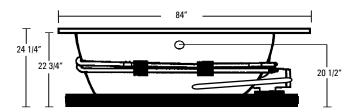


LUXEAIR SERIES MODEL # AI24LUX6060

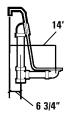




No alternate pump/blower locations available.







SPECIFICATIONS:

GENERAL SPECIFICATIONS:

Tub Size 60" x 60" x 24 1/4" 152 cm x 152 cm x 62 cm **Bathing Well** Lounge 1, 46" long Lounge 1, 18" wide

Lounge 2, 39" long Lounge 2, 18" wide 22 1/2" interior depth 300 lbs. / 136 ka

Shipping Weight **Tub Weight Filled** 1255 lbs. / 569 kg Weight w/Equipment 214 lbs. / 97 kg 115 gal. / 436 L Gallons to Overflow

2 bathers: 77 gal. / 216 L

1 bather: 96 gal. / 364 L Gallons to Operate

ELECTRICAL SPECIFICATIONS:

1.75 HP; 12 AMP; 110V Pump 1.5 kW; 12.5 AMP; 110V Inline Heater

Requirement 1-15 AMP 2 pole, separate circuit

required protected with Class A GFCI

Blower 1 HP; 10.5 AMP; 110V

1-15 AMP 1 pole, separate circuit Requirement

required protected with Class A GFCI

This whirlpool will need to be hard wired to the breaker box. Three outlets will be supplied on the whirlpool.

STANDARD EQUIPMENT:

9 Hydrotherapy Jets including:

- 5 Full Size Pressure-Flo Hydrotherapy Jets
- 2 StressEaz Neck & Shoulder Therapy Jets
- 2 Recessed Rotary Massage Jets

Air Bath System:

- 64 Air Jets
- 1 HP Variable Speed Air Blower with 20-Minute Timer
- Electronic Control Panel
- 3 Massage Settings: Constant, Wave and Pulse
- Automatic Purge and Dry Cycle
- 600 Watt Air Heating System

Aquatic Quality Features:

- 1.75 HP Run-Dry Pump with 20-Minute Timer
- 1.5 kW Inline Maintenance Heater
- "Quiet Pad" Anti-Vibration Pump Mount for Quiet Pump Operation
- Color Matched Grab Bar
- 5 Arm Rests
- Slip Resistant Floor
- Pre-leveled ABS Support Base - Heat-bent Rigid PVC Piping for Optimum Sanitary Conditions
- Durable, Easy to Clean, Lucite® Cast Acrylic Surface
- Available in 8 Standard No-Charge Colors

UL & IAPMO Listed, Factory Tested

Limited Lifetime Warranty

OPTIONAL EQUIPMENT:

- **Chromatherapy LED Lighting**
- Comfort Pillow Oval or Rectangle
- Jet Finish
 - Chrome, Polished Brass, Gold, Polished Nickel or Satin Nickel
- Grah Bar
 - White, Biscuit, Chrome, Polished Brass, Gold, Polished Nickel, Satin Nickel or Oil Rubbed Bronze
- Lift & Turn Waste and Overflow
- Chrome, Polished Brass, Gold, Polished Nickel, Satin Nickel or Oil Rubbed Bronze
- Cable Drive Waste and Overflow
 - Chrome, Polished Brass, Gold, Polished Nickel. Satin Nickel, Oil Rubbed Bronze or Color Matched (Bone, White and Biscuit Only)
- Hand Held Jet Chrome or Polished Brass
- Factory Installed Rigid ABS Tile Flange
- Color Matched Acrylic Skirt
- · Premium Colors

All acrylic colors featured by Aquatic match the industry's leading fixture manufacturers.

Fax-On-Demand **Document # 1208**



The manufacturer accepts a 1/4" variance. There are variations on each tub and specifications are subject to change as we improve upon our product as required. The dimensions needed for site preparation and structure building should be measured from the tub; Aquatic Industries, Inc. assumes no responsibility for preparatory work. www.aguaticwhirlpools.com 800.555.5324